

389 Gleadless Road

Gleadless, Sheffield


This lovely two double bedroom bay window semidetached home offers fabulous views over the valley, providing a stunning backdrop. Situated in a sought-after area, this property is a perfectly ticking the boxes for those looking for their first home or for a young family. With no upward chain and vacant possession, this home is ready for its new owners to move right in. The property features an off-road driveway for two vehicles and a detached single garage, ensuring convenience and peace of mind for parking. The larger than expected rear private garden is a standout feature of this property, providing ample space and potential for further development subject to planning permission. This peaceful garden offers the opportunity to create additional accommodation, mirroring what neighbouring properties have done. The property's strategic location, set back from the main road yet close to numerous amenities, enhances its appeal within

Council Tax band: A Tenure: Leasehold

- LOVELY TWO DOUBLE BEDROOM BAY WINDOW SEMI DETACHED HOME
- FABULOUS VIEWS TO THE FRONT OVER THE VALLEY
- AVAILABLE TO MARKET WITH NO UPWARD CHAIN AND VACANT POSSESSION
- OFF ROAD DRIVEWAY FOR TWO VEHICLES AND DETACHED SINGLE GARAGE
- LARGER THAN EXPECTED REAR PRIVATE GARDEN
- OPPORTUNITY SUBJECT TO PLANNING TO CREATE ADDITIONAL ACCOMMODATION

















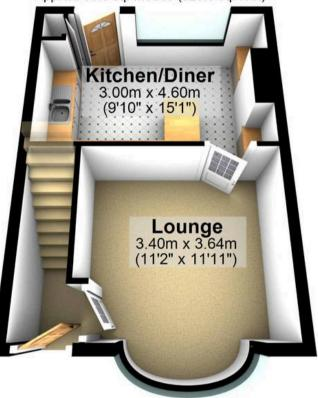
Garage

Approx. 14.7 sq. metres (158.2 sq. feet)



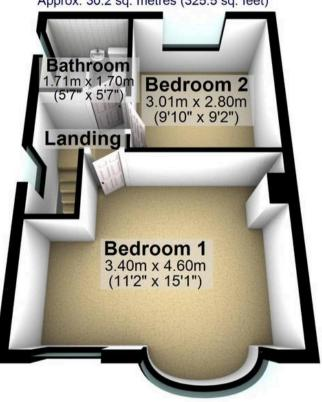
Ground Floor

Approx. 30.3 sq. metres (326.6 sq. feet)



First Floor

Approx. 30.2 sq. metres (325.5 sq. feet)



Total area: approx. 75.3 sq. metres (810.2 sq. feet)

All measurements are approximate Plan produced using PlanUp.



0114 268 8533 info@whitehornes.com